Window Options





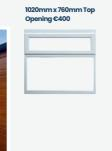












Door Options



Single Clad 740mm €350 Double Clad doors 1480mm €700

Additional doors can be ordered at an extra cost.







Single Door Options



the right to change prices and

are for quideline purposes only.

All Prices include VAT @13.5% - We reserve

notice. Descriptions, colours, photographs,

technical information and specifications

specifications of products without prior

GARAGE DOORS























- Garages will arrive on a truck & trailer.
- We will need to operate our truck mounted crane for garage installations.
- Free delivery & installation within 100km of Kilbeggan Factory.

5 SIMPLE STEPS TO ORDERING YOUR SHANETTE!



PLEASE DISCUSS SITE ACCESS WITH ONE OF OUR SALES TEAM

DESIGN

Discuss options

with our team,

choose the range

that suits you best

and add optional

extras if desired.

ACCESS

Share a video of

vour access with our

sales team to

evaluate access for

installation.

CONCRETE BASE

We provide

concrete base

instructions for

your unit and we

can recommend

skilled contractors

if required.

ORDER & DEPOSIT

Sign off on order form with a 50% deposit due upon ordering.

Please send a photo of your completed concrete base to help us keep our scheduling team updated.

PAYMENT & INSTALL

YOU CAN PAY BALANCE ON OR BEFORE DELIVERY.

SHANETTE SHEDS - GARAGES - BUILDINGS SUPERIOR SPACE

Garage Pricelist

Bronze & Silver Range Garages

Shanette offers a range of garages suitable for all domestic storage needs. Our three most popular garages come with roof insulation, while the Silver and Gold Range garages also feature wall insulation. The entry-level Bronze Range garage is more suitable for storing garden tools, lawnmowers, and bikes. The Silver Range is ideal for workshops and car storage.









Manual Roller Door - Uninsulated

FEATURES


BRONZE RANGE GARAGES

- 25mm roof insulation this prevents condensation forming and dripping from the roof.
- · 100mm heavy duty fully galvanised CE certified steel framework.

SILVER RANGE GARAGES

- 25mm roof and wall insulation with felt finish.
- 100mm heavy duty fully galvanised CE certified steel framework.

Horizontal plank-effect cladding is provided as standard, with the option of vertical box profile available upon request.

















Box Profile Roof

More colours available upon request & subject to availability

The prices for the Bronze and Silver

Ranges include either a pedestrian

door or a manual non-insulated

roller door.

Insulated Gold Range Garages

Our Gold Range is crafted using high-quality insulated composite panels, boasting a minimum of 40mm of insulation for both the roof and walls. These panels are designed to endure various weather conditions, thanks to their PVC-coated exterior sheet, ensuring long-lasting climate protection. On the interior, both the walls and the roof feature a smooth, easy-to-clean, white metal finish.

These units have the advantage of retaining heat when they are heated.

We recommend heating all Silver & Gold Range units for optimum dry storage conditions.





- Choose from 40mm or 80mm insulated composite panels in both roof and wall structures.
- · White metal interior wall finish.
- 100mm Heavy duty fully galvanised CE certified steel framework.
- Pre-fabricated roof & wall panels for easy site installation.

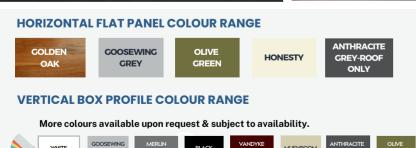
2 AVAILABLE OPTIONS

- · 40mm or 80mm Horizontal Flat Panel Cladding.
- From 40mm up to 120mm Vertical Box Profile Cladding.













Gold Range prices include a single steel or uPVC door. Insulated roller door is an optional extra.

Our Prices

Building Sizes



Please see our optional extras page for build additions. Insulation choice will affect overall building size. Windows are not included		BRONZE RANGE 25mm Roof	SILVER RANGE SILVER RANGE Some Roof & Wall Insulation Horizontal Flat Panel Wall Insulation with Box Profile Roof 25mm Roof & Wall Insulation		t Panel Wall ox Profile Roof	GOLD RANGE Vertical Profile Insulated Composite Panels 3	
UNIT SIZE	EAVE / RIDGE	Insulation	Wall Insulation	<u>40mm</u>	80mm	40mm	80mm
5.2m x 4m 6.2m x 4m 8.2m x 4m 9.2m x 4m	2.2m walls to 2.9m ridge	€6,300 €7,000 €8,390 €9,100	€6,900 €7,650 €9,190 €9,950	€7,450 €8,275 €9,950 €10,800	€8,850 €9,850 €11,900 €12,900	€8,300 €9,250 €11,200 €12,150	€9,700 €10,850 €13,150 €14,200
5.2m x 5m 6.2m x 5m 8.2m x 5m 9.2m x 5m	2.2m walls to 3.1m ridge	€7,450 €8,200 €9,800 €10,560	€8,150 €8,990 €10,700 €11,600	€8,800 €9,750 €11,650 €12,600	€10,500 €11,650 €13,900 €15,000	€9,850 €10,900 €13,000 €14,150	€11,500 €12,750 €15,300 €16,600
6.2m x 6m 8.2m x 6m 9.2m x 6m 12.2m x 6m	2.2m walls to 3.2m ridge	€9,490 €11,250 €12,100 €14,700	€10,400 €12,350 €13,300 €16,200	€11,300 €13,400 €14,450 €17,600	€13,500 €16,000 €17,300 €21,150	€12,650 €14,950 €16,200 €19,700	€14,850 €17,650 €19,150 €23,250
8.2m x 7m 9.2m x 7m 12.2m x 7m	2.2m walls to 3.5m ridge	€12,750 €13,700 €16,600	€14,000 €15,100 €18,250	€16,400	€18,250 €19,650 €23,850	€17,150 €18,350 €22,300	€20,100 €21,650 €26,300
8.2m x 8m 9.2m x 8m 12.2m x 8m	2.2m walls to 3.6m ridge	€14,950 €16,100 €19,350	€16,350 €17,600 €21,200	€19,150	€21,250 €22,800 €27,500	€19,900 €21,350 €25,750	€23,350 €25,100 €30,250
8.2m x 9m 9.2m x 9m 12.2m x 9m	2.2m walls to 3.8m ridge	€16,700 €17,900 €21,450	€18,300 €19,600 €23,500	€21,300	€23,700 €25,450 €30,600	€22,250 €23,850 €28,600	€26,200 €27,950 €33,600

• All garages include a door, clearlights, gutters & downpipes.







